

# **Virtual Expo Connect** 18th November – 18th December 2021 Exhibitor Q&A and Guide



#### Q: When will CPhI & P-MEC China Virtual Expo Connect (VEC) go live?

- A: VEC will be live from 18th November 2021 and the platform is accessible until 18th January 2022. Official website: <u>https://vec.pharmasources.com/</u>(Google Chrome recommended)
- Q: Our company is an exhibitor of the offline show in December and we took part in the 2020 edition of VEC, do we need to register again for the 2021 edition of VEC?
- A: Exhibitors of the offline show in December do not need to register. You can simply log on to the VEC Platform with your existing ID & password for the e-manual from 18th November. Every exhibitor has one account only.

#### Q: How can we send invitations to clients?

A: As a supplier, you can send invitations to both suppliers and buyers on the VEC Platform.
You can send an invitation for Connection - when the invitee accepts your invitation, you will be informed via email. You may log on to the VEC and check the buyers' contact details.
You can also send Video Meeting invitations - when the invitee accepts your invitation, you will be informed via email and you can e-meet the invitee at the scheduled time.
Detailed guidelines can be found below.

#### Q: Can I download the buyer list or contacts?

A: Unfortunately it's not possible to download these.

 $\cdot$  If buyer click the WhatsApp icon (if provided by suppliers), you will get message and connect with them on WhatsApp.

- You can filter and search suitable buyers by your preferred criteria on the platform only.
- $\cdot$  You can check the contact details in the email or on the VEC Platform if the invitee accepts the Invitation for Connection.
- $\cdot$  You can get and check the contact details on the VEC Platform after the scheduled meeting time (Video Meetings only)

#### Q: What platform do you use for video meetings?

A: Video meetings are held via Zoom.

We recommend you to have the video meeting on a desktop or laptop. You can simply launch the meeting if you've already installed Zoom on your device, or you can join from your browser (Google Chrome recommended).

If you choose to have the video meeting on your mobile device, please download the Zoom app in advance.

Detailed guidelines can be found below.

#### Q: Who can I reach out to if I face any issues on the VEC Platform?

A: Feel free to contact our customer service team cphicustomerservice@informa.com if you need any help.

#### Q: Are there any online content sessions?

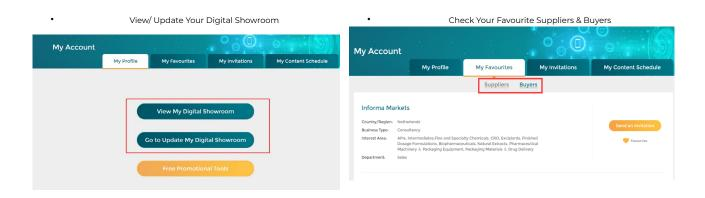
A: Yes of course. VEC features an intensive content sessions rolling out from 6th December including on-demand webinars, live-streaming webinars, guided tours and pharma voices. All sessions are accessible on-demand until 18th January 2022. You can check the content list here: https://vec.pharmasources.com/program/list

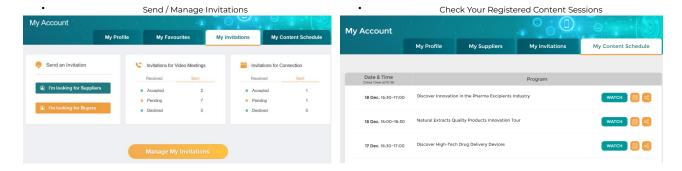
Q: Our company is an exhibitor of the December offline show, how can we participate in VEC?

A: As an exhibitor of the December offline show you can simply log on to the VEC Platform with your existing ID & password of the e-manual from 18th November.

Link: https://vec.pharmasources.com/login/

After logging in, you can view and update your digital showroom; check your saved favourite suppliers/buyers; send/manage your invitations and check the content sessions







#### Q: How can I send invitations to potential clients and partners?

A: As an exhibitor, you can send invitations to other suppliers, as well as registered buyers.
After logging in, you'll be redirected automatically to the "My Account" page. Click on "My Invitations" to send and manage your invitations.

(Every exhibitor can send 20 invitations for free. If you need to send more invitations, please contact our sales team for more information.)

/ Account						
	My Profile	My Favo	ountes	My Invitations	мус	ontent Schedu
Send an Invitation	e	Invitations for	Video Meetings	inv	itations for Co	onnection
		Received	Sent	Rec	ceived	Sent
I'm looking for Suppliers		Accepted	2	<ul> <li>Ac</li> </ul>	cepted	1
		Pending	7	• Pe	nding	1
I'm looking for Buyers		Declined	0	• De	clined	0
		Manage M	y Invitations			



 $\cdot$  To send invitations to suppliers, click on "I'm looking for Suppliers" and you can filter Suppliers by your preferred criteria.

· Supplier List: https://vec.pharmasources.com/supplier/list

	ut keywords (exhibitor	r name, product na	ame, booth number		$\lambda$	
Product Groups		electroliter als lectroliteration				0 3
APIs,Intermediates & Fine Chemicals		EIN34 India			EIN34 Ind	ia
CMO & CRO Biopharmaceuticals Finished Dosage Formulation Excipients & Formulations Animal Health & Feed Machinery & Equipment Packaging & Drug Delivery	API Sourcing Special	ist, with proven expertise orug manufacturers mak ordable & Available.	e Learn	API Sourcing Special to support Generic D Quality Products Affe	rug manufacturers n	Lear
Laboratory Equipment Logistic & Storage Cleanroom & Pollution Control Automation & Informatization Medical Supplies			Country/Reg Interview 🖾 Co s founded in 2003 in Sl	onnect 🔊 E-Meeting		an Invitation

• To send invitations to buyers, click on "I'm looking for Buyers" and you can filter Buyers by your preferred criteria.

	r Country/Region ∨	Please enter keyword to search	

 $\cdot$  After targeting your potential client, click on "Send an Invitation"

(You can also click the ' $\P$ ' icon to add the target client to the "My Favourites" list)

Interest Area	~	Primary Business 🗸	Department	~	Country/Region 🗸	Please enter keyword to search
						Merge the same
Informa						
Country/Region:	Albania					
Business Type:	Others					Send an Invitation
Interest Area:	CRO					
Department:	General	Management				Savourites
Company Profile:					(Baa\$8JUErHZCnHNpJ1H	

 $\cdot$  You can send an invitation for Connection

When your target client accepts the invitation for Connection, you'll receive an e-mail with detailed contact information included.

You can also log on to the VEC platform to check the contact information and reach out.

Send an	Invitation	
	*Type of Invitation:	<ul> <li>Send invitations for Connection (If accepted,contact information will be shared.)</li> <li>Send invitations for Video Meeting (If accepted, video meetings will bearranged.)</li> </ul>
		Next

• You can send invitations for a Video Meeting and select a suitable time slot.

When your target client accepts the invitation for the Video Meeting, you'll receive an email with a Zoom meeting room link.

You can also log on to the VEC platform and join the meeting 15 mins before your scheduled time.

•Type of Invitation :	<ul> <li>Send invitations for Connection (If accepted, contact information will be shared.)</li> <li>Send invitations for Video Meetings (If accepted, video meetings will bearranged.)</li> </ul>							
Time Slot for Meeting:	2020-11-18							
	Not Availabl	le 📕	Can be select	ed	Selected Tim	e Slot		
	00:00-00:30	00:30-01:00	01:00-01:30	01:30-02:00	02:00-02:30	02:30-03:00		
	03:00-03:30	03:30-04:00	04:00-04:30	04:30-05:00	05:00-05:30	05:30-06:00		
	06:00-06:30	06:30-07:00	07:00-07:30	07:30-08:00	08:00-08:30	08:30-09:00		
	09:00-09:30	09:30-10:00	10:00-10:30	10:30-11:00	11:00-11:30	11:30-12:00		
	12:00-12:30	12:30-13:00	13:00-13:30	13:30-14:00	14:00-14:30	14:30-15:00		
	15:00-15:30	15:30-16:00	16:00-16:30	16:30-17:00	17:00-17:30	17:30-18:00		
	18:00-18:30	18:30-19:00	19:00-19:30	19:30-20:00	20:00-20:30	20:30-21:00		
	21:00-21:30	21:30-22:00	22:00-22:30	22:30-23:00	23:00-23:30	23:30-00:00		
		edule in your currer 30-14:00 (Chan)						
	E-Meeting sche 2020-11-18 07:		company's local tim	ie:				



#### Q: How can I check the invitations I have received?

- A: If any buyers send you an invitation, you'll receive a reminder by email and you can log on to the VEC Platform to manage the invitations.
  - Log on to the VEC Platform and manage the invitations you have sent or received.

ly Account			1.0			
	My Profile	My Favou	rites	My Invitations	My Cor	ntent Schedule
Send an Invitation	e	Invitations for Vid	deo Meetings		nvitations for Con	nection
I'm looking for Suppliers		Received	Sent 2		Accepted	Sent1
I'm looking for Buyers		Pending Declined	7 0		Pending Declined	1 0
		Manage My	Invitations			

China Pharr	ma Con	nect			1010 x01010
		My Profile	My Favourites	My Invitations	My Content Schedule
lome > My Invitations	> Manage My	/ Invitations			
Manage My Invitations	Invita	tion Received Invita	tion Sent		Status
Invitations for	Invite Co	ompany	Contact Inform	ation Status	Accept/Decline
Connection	informa [B	uyers]	Click to view	2 Pending	View
Invitations for Video Meeting					
Settings					



• Click on "View" to Accept or Decline the invitation for Connection.

If you accept the invitation for Connection, you'll be able to view the inviter's contact details directly.

China Pharm	a Conr	nect			Mar dinono
		My Profile	My Favourites	My Invitations	My Content Schedule
Home > My Invitations >	Manage My	Invitations			
Manage			Invitation Details		
My Invitations	Invita	informa			Status
Invitations for	Invite Co	Subject	hi		Accept/Decline
Connection	informa [B	Contact Person	***		View
Invitations for		Department	General Management		
Video Meeting		Job Title	VP / Director		
		Position	ceo		
Settings		E-mail	*****		
		Mobile Phone	******		
		Invitation Purpose	Product sourcing, Potential partne	ership	
		Message from Inviter	hi,need 100kg products		
		Sent Time	2020-11-03 18:19		
		Acc	cept Decline	Close	

• Click on "View" to Accept or Decline the invitation for the Video Meeting.

If you accept the invitation for the Video Meeting, the "Join" button will be available 15 mins before the scheduled meeting time.

					1010 <sup>10</sup>	
	My Profile	My Favourites	Му	/ Invitations	My Content	Schedule
e > My Invitations	> Manage My Invitations					
Manage My Invitations	Invitation Received	vitation Sent Status	▼ E.	Meeting Schedule	Start Time	- End Time
Invitations for	Invite Company	E-Meeting Schedule	Join Meeting	Contact Information	Status	Accept/Decline
Connection	Informa [Buyers]	2020-11-06 13:30-14:00	Join	Click to view	Pending	View
nvitations for Video Meeting		L			L	
Settings						



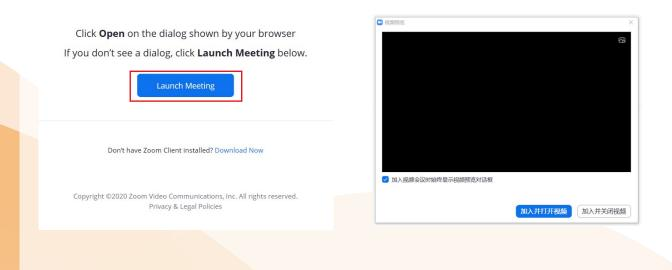
Click on "Join" to enter your private Zoom meeting room directly.

• You can join the meeting from your browser (Google Chrome recommended).

 $\cdot$  Type in your name and the captcha code to enter the meeting room.

Click <b>Open</b> on the dialog shown by your browser	Join a Meeting
If you don't see a dialog, click <b>Launch Meeting</b> below.	Your Name
Launch Meeting	Your Name
	Captcha Code
Don't have Zoom Client installed? Download Now	Enter captcha code
Having issues with Zoom Client? Join from Your Browser	
Copyright ©2020 Zoom Video Communications, Inc. All rights reserved. Privacy & Legal Policies	Join

• Or you can simply launch the meeting if you've already installed Zoom on your laptop or desktop.





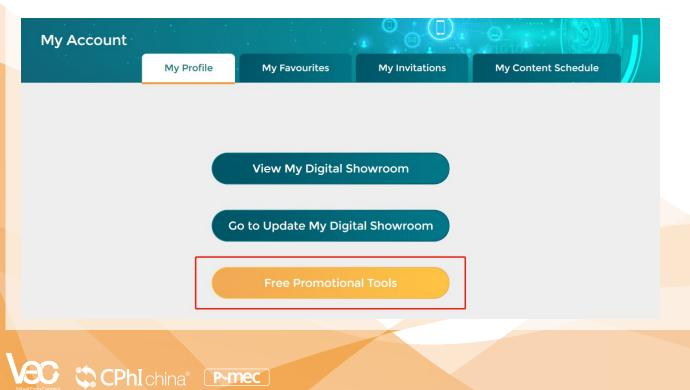
#### Q: How can I set my preferences for a meeting invitation?

A: Click on "Manage My Invitations" and choose "Settings". You can find the remaining number of invitations you can send for free, change your Time Zone, select preferred meeting dates and time slots, and turn on or off email notifications.

China Pharma Co	onnect			
	My Profile	My Favourites	My Invitations	My Content Schedule
me > My Invitations > Manage	e My Invitations			
Invitations for	Free Invita You will be able to ser by unlocking the S Click on the button below an service officer will be	nd more invitations service Upgrade. Id your exclusive customer	China t	me Zone JTC+8:00 V
Video Meeting Settings	Service L	Ipgrade		ailable 📕 Available
	If you have any questi	ons, please contact:	2020-11	-13, 2
	() Miss Zhang	<u>13</u>	Time	•
	Carina.Zhang@			Save
	On Turn on no	otifications to receive reminders	s of meeting requests and up	dates of meeting status.

#### Q: How can I inform my clients of my VEC participation?

A: Free Promotional Tools are available to customise your own invitation email, banner, etc. with simple steps which you can share with your clients.



### **VEC timeline**



You are welcome to visit and log on to the VEC Platform to discover more highlights! <u>https://vec.pharmasources.com/</u>

